


SOLAR PANEL





Product Certificate Management Certificate Other certificate Positive mechanical load Positive Power Tolerance Warranty Information IEC 61215, IEC 61730 ISO 9001: 2016 Fire Rating Class C, TÜV Rheinland >5400Pa 0~+5W 2 Year Product Warranty and Workmanship

SLP150S-24U High Efficiency Monocrystalline PV Module

- Nominal 24V DC for standard output.
- Outstanding low-light performance.
- Heavy-duty anodized frames.
- High transparent low-iron, tempered glass.
- Designed to withstand high wind pressures, hail and heavy snow.
- Quality aesthetic appearance.



Module Efficiency improved through advanced cell technology and manufacturing capabilities



Advanced cell technology and qualified materials lead to high resistance to PID




Withstands Harsh Environment

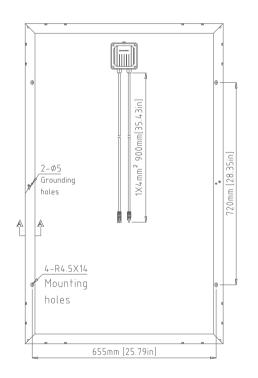
High PID resistance 5400 Pa positive load 2400 Pa negative load Salt mist (IEC 61701)



SOLAR PANEL





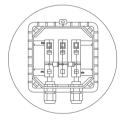


Dimensions in brackets are in inches. Un-bracketed dimensions are in millimeters. Unit: mm[in.]

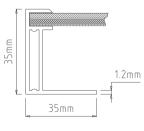
Electrical Characteristics	SLP150S-24U
Product code	150032401A
Maximum power (Pmax)	150W
Voltage at Pmax (Vmp)	36.40V
Current at Pmax (Imp)	4.14A
Open-circuit voltage (Voc)	42.08V
Short-circuit current (Isc)	4.36A
Temperature coefficient of Voc	-(80±10)mV/°C
Temperature coefficient of Isc	(0.065±0.015)%/ °C
Temperature coefficient of power	-(0.5±0.05)%/ °C
NOCT (Air 20°C; Sun 0.8kW/m ² wind 1m/s)	47±2°C
Operating temperature	-40°C to 85°C
Maximum system voltage	1000V DC
Power tolerance	± 5%
*STC: Irradiance 1000W/m ² AM1 5 spectrum module temperature 25°C	

*STC: Irradiance 1000W/m², AM1.5 spectrum, module temperature 25°C *NOCT:Nominal operating cell temperature (the data is only for reference)

Specifications	SLP150S-24U
Cells	Monocrystalline silicon solar cell
No. of cells and connections	64(4X16)
Module dimension	1140mm[44.88in.]x705mm[27.76in.]x35mm[1.38in.]
Weight	8.98kg[19.80lbs]
Packing information(Carton)	1190mm[46.85in.]x755mm[29.72in.]x85mm[3.35in.]/(1pc/ctn)



Junction Box Top View (Lid Open)



Section A-A

Characteristics

