Solar for Innovators

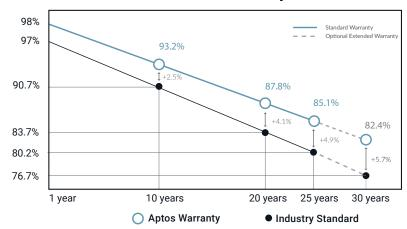
Residential | Commercial



Designed & Engineered in Silicon Valley 400W | 395W | 390W

Our DNA Split Cell Series uses advanced selective emitter PERC technology with thin film layers to improve heat tolerance, increase photon capture, minimize resistive loss, and use 5% more of the available active area for optimal power performance. Our panels exceed IEC standards and come with an industry leading, 30-year warranty.

Linear Performance Warranty



Features



Advanced Technology

Patented DNA[™] technology boosts power performance & module efficiency



Maximum Panel Density

Advanced split cell technology with 10 ultra-thin busbars allows for less resistance and more photon capture



Durable Design

Robust product design is resilient in extreme weather. Up to 5400 Pa snow load and 5400 Pa wind load



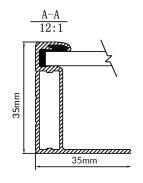
A Safe Investment

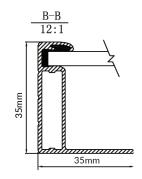
Industry leading 30 year warranty











Electrical Specifications	DNA-108-MF10-390W	DNA-108-MF10-395W	DNA-108-MF10-400W
STC Rated Output P_{mpp} (W)	390W	395W	400W
Module Efficiency	19.97%	20.20%	20.47%
Open Circuit Voltage V_{VOC} (V)	36.85	36.98	37.04
Short Circuit Current I_{SC} (A)	13.61	13.7	13.79
Rated Voltage V _{mmp} (V)	30.64	30.84	31.01
Rated Current I _{max} (A)	12.73	12.81	12.9
Standard Test Conditions for front-face of panel: 1000 W	//m², 25°C, measurement un	certainty <3%	

35mm, 1.3in

Temperature Coefficients	
Temperature Coefficients P _{mmp}	-0.35%/°C
Temperature Coefficients I _{sc}	+0.054%/°C
Temperature Coefficients V _{oc}	-0.27%/°C
Nominal Operating Cell Temperature (NOCT)	45°C

Test Operating Conditions	
Maximum Series Fuse	25A
Maximum System Voltage	1,500 VDC (UL&IEC)
Maximum Load Capacity (Per UL 1703)	5400 PA Snow Load / 5400 Pa Wind Load
Fire Performance Class	Class C/Type 1

Packaging Configuration	
Number of Modules per Pallet	31
Number of Pallets per 40ft. Container	26
Pallet Dimensions	1752 X 1130 X 1264 mm
Pallet Weight (kg)	766
Modules per 40ft. Container	806

Mechani	cal Properties	
Cell Type	Monocrystalline	
Glass	3.2mm, anti-reflection coating, high transmission, low iron, tempered glass	
Frame	Anodized Aluminum Alloy	
Junction Box	IP68	
Dimensions	1722 X 1134 X 35 mm, 67.7 X 44.6 X 1.3 in	
Output Cable	4mm2 (EU)12AWG,39.37in.(1200mm)	
Weight	48.5lbs.(22kg)	
Cable Length	1200mm	
Encapsulant	POF	

