

36 CELL 30W **POWER OUTPUT** 20.00% **MODULE EFFICIENCY** 5% **POSITIVE TOLERANCE**



Product Certificate IEC 61215, IEC 61730, C1D2 - Class 1, Division 2, UL1703, cUL1703, Hazardous Environments

Management Certificate ISO 9001: 2016

Other certificate Fire Rating Class C, TÜV Rheinland

Positive mechanical load >5400Pa **Positive Power Tolerance** 0~+5W

Warranty Information 2 Year Product Warranty and Workmanship

SLP030-12C

High Efficiency Polycrystalline PV Module

- Nominal 12V DC for standard output.
- Outstanding low-light performance.
- · Heavy-duty anodized frames.
- High transparent low-iron, tempered glass.
- Designed to withstand high wind pressures, hail and heavy snow.
- · Quality aesthetic appearance.



High **Efficiency**

Module Efficiency improved through advanced cell technology and manufacturing capabilities



High PID Resistance

Advanced cell technology and qualified materials lead to high resistance to PID



Withstands Harsh **Environment**

High PID resistance 5400 Pa positive load 2400 Pa negative load Salt mist (IEC 61701)






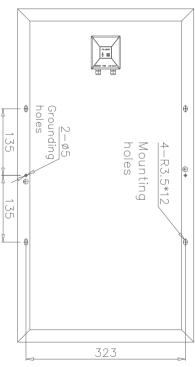












Dimensions in brackets are in inches.

Un-bracketed dimensions are in millimeters.

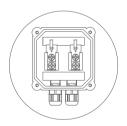
Unit: mm[in.]

Electrical Characteristics	SLP030-12C
Product code	030011262
Maximum power (Pmax)	30W
Voltage at Pmax (Vmp)	18.64V
Current at Pmax (Imp)	1.61A
Open-circuit voltage (Voc)	22.18V
Short-circuit current (Isc)	1.71A
Temperature coefficient of Voc	-(80±10)mV/°C
Temperature coefficient of Isc	(0.065±0.015)%/ °C
Temperature coefficient of power	-(0.5±0.05)%/ °C
NOCT (Air 20°C; Sun 0.8kW/m² wind 1m/s)	47±2°C
Operating temperature	-40°C to 85°C
Maximum system voltage	1000V DC
Power tolerance	± 5%

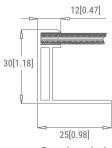
*STC: Irradiance 1000W/m², AM1.5 spectrum, module temperature 25°C

^{*}NOCT:Nominal operating cell temperature (the data is only for reference)

Specifications	SLP030-12C
Cells	Polycrystalline silicon solar cell
No. of cells and connections	36(2x18)
Module dimension	675mm[26.57in.]x357mm[14.06in.]x30mm[1.18in.]
Weight	2.95kg[6.50lbs]
Packing information(Carton)	690mm[27.17in.]x145mm[5.71in.]x380mm[14.96in.]/(5pcs/ctn)

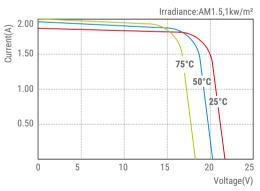


Junction Box Top View (Lid Open)



Section A-A

Characteristics



SLP030-12C I-V Curves