



# **SLB-0123**

### **Double Arm Side of Pole/Wall Mount**

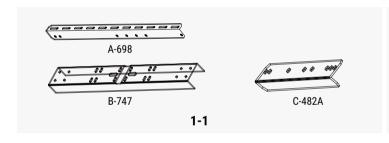
The Solarland® SLB-0123 has been specifically designed for one solarland solar panel, SLP U Series panel (50W to 180W), SLP C1D2 Series panel (45W to150W), SLP CSA Series panel (50W to 60W); It is also compatible with solar panels up to 27inch on the shortest side.

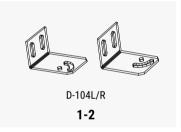
# **Specifications**

Mounting Type	Double Arm Side of Pole/Wall Mount
Module Type	Specifically designed to work with Solarland® SLP series panels, but can be adapted for use with other panels
Number of Modules	Mounts 1 Panel
Setting Angle	0°~90°
Wind Load	Designed to withstand wind speeds of 90mph
Snow Loading	1.1kN/m²
Warranty	5 Years



### **Components and Parts**





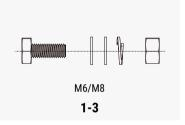
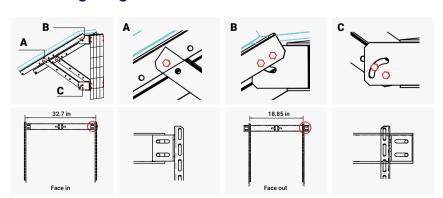


Diagram	Component	Material	Surface Treatment	Quantity	Dimensions
1-1	Fixed Bracket	Aluminum Alloy	N/A	2/2/2	A-698=27.5×1.97×1.1in, B-747=29.4×3.3×1.9in, C-482A=19×1.7×1.1in
1-2	Fixed Bracket	Aluminum Alloy	N/A	2/2	D104L/R=4.1×3×2.5in
1-3	Bolts	Stainless Steel	N/A	4/18	M6X18mm[0.71in.], M8X20mm[0.79in.]

<sup>\*</sup>Note: U-Bolts or Steel Clamps are not supplied in this kit and must be procured separately if pole mount is required.

## **Mounting Diagram**



#### Note:

When using this kit with another brand of panel, you may need to change the module bolts to suit the mounting holes on the panel. M8 & M6 bolts are provided with this kit for your preference.