





Q.ANTUM TECHNOLOGY: LOW LEVELIZED COST OF ELECTRICITY

Higher yield per surface area, lower BOS costs, higher power classes, and an efficiency rate of up to 19.5%.



INNOVATIVE ALL-WEATHER TECHNOLOGY

Optimal yields, whatever the weather with excellent low-light and temperature behavior.



ENDURING HIGH PERFORMANCE

 $\label{log-term} \mbox{Liong-term yield security with Anti LID and Anti PID Technology1,} \\ \mbox{Hot-Spot Protect and Traceable Quality Tra.QTM.}$



EXTREME WEATHER RATING

High-tech aluminum alloy frame, certified for high snow (5400 Pa) and wind loads (4000 Pa).



A RELIABLE INVESTMENT

Inclusive 25-year product warranty and 25-year linear performance warranty².



STATE OF THE ART MODULE TECHNOLOGY

Q.ANTUM DUO combines cutting edge cell separation and innovative wiring with Q.ANTUM Technology.

THE IDEAL SOLUTION FOR:

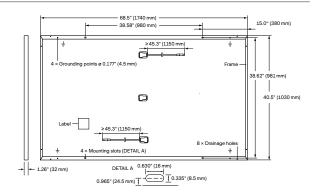


Rooftop arrays on residential buildings



 $^{^{\}rm 1}$ APT test conditions according to IEC/TS 62804-1:2015, method B (–1500 V, 168 h)

 $^{^{\}rm 2}$ See data sheet on rear for further information

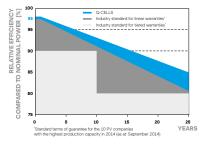


ELECTRICAL CHARACTERISTICS

PO	WER CLASS			330	335	340	345
MIN	IIMUM PERFORMANCE AT STANDARD	TEST CONDITIO	NS, STC ¹ (POW	ER TOLERANCE +5 W / -0)W)		
_ unu	Power at MPP¹	P _{MPP}	[W]	330	335	340	345
	Short Circuit Current ¹	I _{sc}	[A]	10.41	10.47	10.52	10.58
	Open Circuit Voltage ¹	V _{oc}	[V]	40.15	40.41	40.66	40.92
Minir	Current at MPP	I _{MPP}	[A]	9.91	9.97	10.02	10.07
2	Voltage at MPP	V _{MPP}	[V]	33.29	33.62	33.94	34.25
	Efficiency ¹	η	[%]	≥18.4	≥18.7	≥19.0	≥19.3
MIN	IIMUM PERFORMANCE AT NORMAL O	PERATING CONI	DITIONS, NMOT	T2			
	Power at MPP	P _{MPP}	[W]	247.0	250.7	254.5	258.2
Ę	Short Circuit Current	I _{sc}	[A]	8.39	8.43	8.48	8.52
Minimu	Open Circuit Voltage	V _{oc}	[V]	37.86	38.10	38.34	38.59
	Current at MPP	I _{MPP}	[A]	7.80	7.84	7.89	7.93
	Voltage at MPP	V _{MPP}	[V]	31.66	31.97	32.27	32.57

¹Measurement tolerances P_{MPP} ±3%; I_{SC}; V_{OC} ±5% at STC: 1000 W/m², 25±2°C, AM 1.5 according to IEC 60904-3 • ²800 W/m², NMOT, spectrum AM 1.5

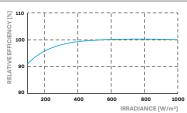
Q CELLS PERFORMANCE WARRANTY



At least 98% of nominal power during first year. Thereafter max. 0.54% degradation per year. At least 93.1% of nominal power up to 10 years. At least 85% of nominal power up to 25 years.

All data within measurement tolerances. Full warranties in accordance with the warranty terms of the Q CELLS sales organization of your respective country.

PERFORMANCE AT LOW IRRADIANCE



Typical module performance under low irradiance conditions in comparison to STC conditions (25 $^{\circ}$ C, 1000 W/m²)

TEMPERATURE COEFFICIENTS							
Temperature Coefficient of I _{SC}	α	[%/K]	+0.04	Temperature Coefficient of Voc	β	[%/K]	-0.27
Temperature Coefficient of P	V	[%/K]	-0.36	Normal Module Operating Temperature	NMOT	[°F]	109+54(43+3°C)

PROPERTIES FOR SYSTEM DESIGN

Maximum System Voltage V _{SYS}	[V]	1000 (IEC)/1000 (UL)	Safety Class	II
Maximum Series Fuse Rating	[A DC]	20	Fire Rating based on ANSI/UL 1703	C (IEC)/TYPE 2 (UL)
Max. Design Load, Push / Pull ³	[lbs/ft ²]	75 (3600 Pa) / 55 (2667 Pa)	Permitted Module Temperature	-40°F up to +185°F
Max. Test Load, Push / Pull ³	[lbs/ft ²]	113 (5400 Pa) / 84 (4000 Pa)	on Continuous Duty	(-40°C up to +85°C)

QUALIFICATIONS AND CERTIFICATES

PACKAGING INFORMATION

UL 1703, VDE Quality Tested, CE-compliant, IEC 61215:2016, IEC 61730:2016, Application Class II, U.S. Patent No. 9,893,215 (solar cells)



³ See Installation Manual





Number of Modules per Pallet	32
Number of Pallets per 53' Trailer	28
Number of Pallets per 40' HC-Container	24
Pallet Dimensions (L×W×H)	71.5 × 45.3 × 48.0 in (1815 × 1150 × 1220 mm)
Pallet Weight	1505 lbs (683 kg)

Note: Installation instructions must be followed. See the installation and operating manual or contact our technical service department for further information on approved installation and use of this product.

Specifications subject to technical changes © Q CELLS Q.PEAK DUO BLK-G6+_330-345_2019-06_Rev01_NA