Solar for Innovators

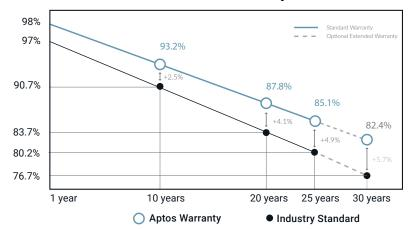
Residential | Commercial



Designed & Engineered in Silicon Valley 440W | 435W | 430W

Our DNA Split Cell Series uses advanced selective emitter PERC technology with thin film layers to improve heat tolerance, increase photon capture, minimize resistive loss, and use 5% more of the available active area for optimal power performance. Our panels exceed IEC standards and come with an industry leading, 30-year warranty.

Linear Performance Warranty



Features



Advanced Technology

Patented DNA[™] technology boosts power performance & module efficiency



Maximum Panel Density

Advanced split cell technology with 10 ultra-thin busbars allows for less resistance and more photon capture



Durable Design

Robust product design is resilient in extreme weather. Up to 5400 Pa snow load and 5400 Pa wind load



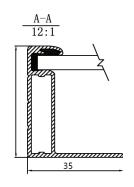
A Safe Investment

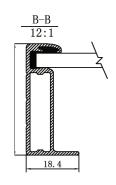
Industry leading 30 year warranty











Electrical Specifications	DNA-120-MF10-430W	DNA-120-MF10-435W	DNA-120-MF10-440W
STCrated Output P_{mpp} (W)	430W	435W	440W
Module Efficiency	20.39%	20.62%	20.85%
Open Circuit Voltage V_{VOC} (V)	40.80	41.10	41.34
Short Circuit Current I_{SC} (A)	13.61	13.70	13.80
Rated Voltage V_{mmp} (V)	33.82	34.02	34.16
Rated Voltage I _{maz} (A)	13.01	13.09	13.17
Standard Test Conditions for front-face of panel: 1000 W/m², 25°C, measurement uncertainty ≤3%			

	Temperature Coefficients	
	Temperature Coefficients P _{mmp}	-0.35%/°C
	Temperature Coefficients I _{sc}	+0.06%/°C
	Temperature Coefficients V _{oc}	-0.29%/°C
	Nominal Operating Cell Temperature (NOCT)	45°C
- (

25A
1,500 VDC (UL&IEC)
5400 PA Snow Load / 5400 Pa Wind Load
Class C/Type 1

Packaging Configuration		
Number of Modules per Pallet	31	
Number of Pallets per 40ft. Container	24	
Pallet Dimensions	2030 X 1220 X 1200	
Pallet Weight (kg)	766	
Container Weight (kg)	18,384	

Mechanical	Properties	
Cell Type	Monocrystalline	
Glass	3.2mm, anti-reflection coating, high transmission, low iron, tempered glass	
Frame	Anodized Aluminum Alloy	
Junction Box	IP68	
Dimensions	1903 X 1134 X 35 mm	
Output Cable	4mm2 (EU)12AWG,39.37in.(1200mm)	
Weight	52.9lbs.(24kg)	
Cable Length	1200mm	
Encapsulant	POE	,

